

STUBBLE MASTER 500



STUBBLE MASTER 500

The very best in rotary mulching technology has been packed into the Stubble Master 500 to deliver exceptional output and performance at a compact five metre cutting width.

Targeted at modern farming practices and contract professionals demanding high levels of chop quality the machine benefits from Spearhead's unique six-blade HD6 cutting system as standard which; when coupled with the efficient delta wing design of the cutting deck provides a cut and spread of the highest standard.

Most notable is the flat upper deck surface that allows much easier cleaning. This beneficial feature is not however at a cost as the flat underside cutting deck is also maintained through an innovative monocoque style deck design.

The Stubble Master 500 features three rotors each with heavy duty blade holders and a combination of robust 'angled' 12 millimetre thick spring steel blades and flat upper blades to deliver a mulched finish.



ARAMIDE BELT TYRES MULTICUT TYRES



(CENTRE AXLE)



6, 8 or 21


SPLINE PTO

STUBBLE

STUBBLE MASTER 500 FEATURES

STUBBLE MASTER 500 BLADE SYSTEM







STUBBLE MASTER 500 SPECIFICATIONS

STUBBLE MASTER 500 DIMENSIONS

MACHINE	STUBBLE MASTER 500		
Machine weight*	2920kg / 6438lbs	Gearbox oil capacity	2.1 litres / 3.7 pints
Hitch	Multi-positional drawbar	[rotor gearboxes (x3)]	
Cutting width	5.06m / 16′ 7″	Deck construction	All welded construction
Working machine width	5.20m / 17′ 1″	Deck material thickness	3mm (1/8")
Transport machine width	2.97m / 9′ 9″	Side skirt material thickness	8mm (5/16")
Maximum working length	5.83m / 19′ 2″	Skid construction	Replaceable bolt on skid shoes
Transport length	5.78m / 19'	Anti-scalp dish	5mm (3/16") with blade holder bar
Deck height**	0.26m / 10"	Blades standard (x9)	12mm (1/2") 30 Carbon Boron hardened and tempered. Free swinging high lift - low friction. Handed.
Transport height	2.19m / 7′ 3″		
Cutting height	25mm - 400mm (1" - 16")		12mm (1/2") 30 Carbon Boron hardened
Cutting capacity	100mm / 4"	Blades Starcut (x9)	and tempered. Free swinging high lift -
Recommended tractor HP	120hp / 89kW		low friction. Non-handed.
Wing working angles	30° up / 7.5° down	Blade bolts	M24 C/W shank grade 8.8
Power take-off speed	1000rpm	Blade tip speed	80mps / 15748fpm
Gearbox [splitter gearbox]	Cast Iron housing	Driveline	ASAE Category 6
Gearbox [rotor gearboxes (x3)]	Cast Iron housing	Driveline protection	2-way slip clutches on rotor gearboxes. Overrun on input shaft
Input shaft	1-3/8" Z21 or Z6 SFT 8 tractor end or 1-3/4" Z20 or Z6 SFT 8 tractor end	Tailwheel mount assemblies	Tubular welded walking axles
Gearbox lubricant	EP80-90W or GL-4 / GL-5 oil	Tailwheels (x8)	7.00-12 pneumatic tyre with steel hub
Gearbox oil capacity [splitter gearbox]	2.7 litres / 4.7 pints	Front guard	Single chain guards on each deck
*With front and rear single chain guards	** Underside of deck to skid	Rear guard	Single chain guards on each deck





SPEARHEAD

- ♀ Station Road, Salford Priors, Evesham, Worcestershire, WR11 8SW, England
- **** +44 (0)1789 491860
- enquiries@spearheadmachinery.com
- \cup spearheadmachinery.com





